Partners Group Listed Investments SICAV - Listed Infrastructure - USD (X - Dist.)

Monthly report as of 31 December 2023

Partners Group Listed Investments SICAV – Listed Infrastructure fund provides access to the asset class infrastructure. The Fund invests in companies which make infrastructure investments and are listed on major stock exchanges. Out of an investment universe of over 300 companies worldwide, the fund management actively screens a target list of around 100 companies. Partners Group has been a signatory since 2008 of the United Nations Principles for Responsible Investment and the Fund follows an SRI approach, evaluating each investment opportunity in terms of environmental, social and governance standards.

Monthly comment

Net performance

115

110

105

In December, the strong market performance persisted, driven by softer inflation data and a more dovish tone from central banks. The Federal Reserve's projection of a few rate cuts in 2024 sparked optimism among investors, indicating that the rate cycle may have peaked. Consequently, the yields on government bonds, such as the US 10-year yield and the German 10-year yield, declined, reaching levels below 4% and 2% respectively. Against this backdrop, the Partners Group Listed Investments SICAV - Listed Infrastructure fund also achieved robust performance during the month with an increase of 4.8%. The fund maintained its positive momentum in December and continued its strong track record of outperforming the benchmark in three out of the four past years.

The best performing holding during the month was Orsted. The leading global operator in renewable energy, experienced a rebound in December. The company is undergoing a strategic review of its US portfolio, a move initiated after experiencing impairments and project cancellations earlier in the year. In positive news, it was announced that the Hornsea 3 project in the UK will proceed, with an expected completion date of 2027. The company also benefited from lower inflation and interest rates in both the US and Europe, alleviating concerns surrounding cost inflation and higher project financing costs.

Elia Group, the Belgian grid operator, had a strong performance in December, following the announcement of midterm targets at its Capital Markets Day. In a promising move, the company expanded its capex plan in both Belgium and Germany, with expectations that its asset base will increase at a high double-digit rate over the next five years. Management confirmed that there would be no need for equity issuances in the next 18 months, relieving any concerns investors may have had.

Finally, Sabesp, a Brazilian water utility, produced strong results in the last two months of the year, posting gains of over 25%. The long-awaited privatisation took another significant step forward as the Sao Paulo State Assembly approved the privatisation bill with minimal opposition. With the regulatory model currently being fine-tuned by the State Government, it is expected to be completed between May and July 2024. Regardless of the privatisation outcome, we consider the company to have an appealing organic growth narrative, as demonstrated by the recently expanded investment plan and enhanced credit rating.

Fund facts 07/11/2022 Inception date Asset manager Partners Group AG Luxembourg Fund domicile Fund currency FUR USD Share class currency Minimum initial investment amount USD 10m Close of financial year 31 December USD 692.2m Total net assets Management fee in % p.a. 0.90 Distributions Distributing Last distribution 13/09/2023 Distribution value USD 2.08 Valor no 122339734 ISIN LU2545186038 Bloomberg ticker PGLILXU LX WKN A3D25Z Price development Price per unit 29/12/2023 USD 114.53 Price per unit 30/11/2023 USD 109.26 Change (total return) 4.8%

Perforn	nance in %	1 month %	YTD %	1 year %	3 years %	5 years %	since inception %	since inception % p. a.
90	12-22 — Fund*	03- S&P Global I		06-23 e (TR)	3	09-23	<u>~//</u>	12-23
100 -	_//							

Performance in %	1 month %	YTD %	1 year %	3 years %	5 years %	inception %	inception % p. a.
Fund*	4.8	10.7	10.7	-	-	17.9	15.4
S&P Global	4.3	40	6.8	_		12.1	10.5
Infrastructure (TR)	4.3	0.0	0.0	-	-	12.1	10.5

Performance in %

Fund*

99%

6.38

6.08

4.19

4.18 **28.19**

in % of NAV

S&P Global Infrastructure (TR)

Volatility in % (annualized)

1 year 3 years 5 years since inception

Fund* 13.1 - - - 14.0

S&P Global 11.8 - 12.5

Infrastructure (TR)

*Total	retur

Total	
Fund allocation	

Investment level

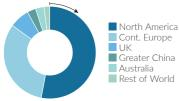
Top 5 holdings

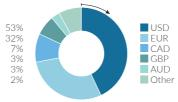
American Tower

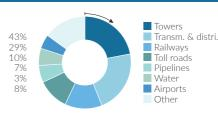
American Water Works

Union Pacific

Cellnex Vinci







Note: This share class is approved for distribution in Belgium, Switzerland, Germany, Liechtenstein, Luxembourg, Netherlands, Singapore. In all other countries, the Fund may not be publicly distributed.



13%

6% 5%

Partners Group Listed Investments SICAV - Listed Infrastructure - USD (X - Dist.)

Monthly report as of 31 December 2023

Definitions

This monthly report is produced based on information available on the last working day of the month.

Infrastructure The term 'infrastructure' comprises all durable capital goods which ensure the proper development of an economy. They

comprise transportation infrastructure assets such as roads, airports, railways, harbours, tunnels and bridges. However, they also include assets of the communication infrastructure, such as TV and radio transmission systems, antennas and transmission towers for mobile phones, satellite systems and cable networks. Infrastructure also refers to utility assets in the fields of energy and water, such as energy facilities for power generation and distribution, of gas and oil exploration and distribution, as well as other water supply and distribution facilities, including desalination plants and sewage treatment facilities. Finally, infrastructure also includes the provision of services in the fields of education and health, as well as public sorter by highing recipition (social infrastructure).

well as public sector building facilities (social infrastructure)

Listed infrastructure A 'listed infrastructure' company is listed on a stock exchange and its purpose is investing in infrastructure assets.

Total return Total return is calculated according the standard BVI-method of the Bundesverband Investment and Asset Management.

Contact details

Asset manager: Partners Group AG Zugerstrasse 57 6341 Baar-Zug

Switzerland

T+41 (0)41 784 60 00 www.pgliquids.com

Investor relations: Partners Group AG Fabian Blättler Zugerstrasse 57 6341 Baar-Zug / Schweiz

T +41 (0)41 784 68 80 listedinvestments@partnersgroup.com

This is an advertising document. The state of the origin of the fund is Luxembourg. In Switzerland, the representative is ACOLIN Fund Services AG, Leutschenbachstrasse 50, CH-8050 Zurich, whilst the paying agent is Credit Suisse (Switzerland) Ltd., Paradeplatz 8, CH-8001 Zurich. The full offering documentation including, the prospectus or offering memorandum, the key information document (KID), the fund rules, as well as the annual and bi-annual reports ("Full offering documentation"), as the case may be, may be obtained free of charge from https://www.credit-suisse.com/microsites/multiconcept/en.html or from the representative in Switzerland. KID is available in English, Prospectus is available in English. A summary of investor rights for investing in Luxembourg can be obtained via www.cssf.lu/en/consumer/, local laws relating to investor rights may apply.

The alternative investment fund manager or the management company, as applicable, may decide to terminate local arrangements for the marketing of the shares/units of a fund, including terminating registrations or notifications with the local supervisory authority. Past performance is no indication of current or future performance. The performance data do not take account of the commissions and costs incurred on the issue and redemption of units. If the currency of a financial product and/or its costs is different from your reference currency, the return and cost may increase or decrease as a result of currency fluctuations.

Partners Group Listed Investments SICAV, 5, rue Jean Monnet, 2180 Luxembourg, Grand Duchy of Luxembourg, R.C.S. Luxembourg B 143187

This document is not intended to be an investment advertisement or sales instrument; it constitutes neither an offer nor an attempt to solicit offers for the product described herein. The sole basis for the purchase of shares are the sales documents (the current sales prospectus incl. articles of association and the annual and semi-annual reports). This report was prepared using financial information contained in the company's books and records as of the reporting date. This information is believed to be accurate but has not been audited by any third party. This report describes past performance, which may not be indicative of future results. The performance shown does not take account of any commissions and costs charged when subscribing to and redeeming units. The company does not accept any liability for actions taken on the basis of the information provided. Please see the current full sales prospectus for information on opportunities and risks.

