Monthly report as of 31 May 2022 Fund objectives

Partners Group Listed Investments SICAV - Listed Infrastructure fund provides access to the asset class infrastructure. The Fund invests in companies which make infrastructure investments and are listed on major stock exchanges. Out of an investment universe of over 300 companies worldwide, the fund management actively screens a target list of around 100 companies. Partners Group has been a signatory since 2008 of the United Nations Principles for Responsible Investment and the Fund follows an SRI approach, evaluating each investment opportunity in terms of environmental, social and governance standards.

Fund facts	
Inception date	20/11/2012
Asset manager	Partners Group AG
Fund domicile	Luxembourg
Fund currency	EUR
Share class currency	CHF
Minimum initial investment amount	None
Close of financial year	31 December
Total net assets	CHF 850.3m
Management fee in % p.a.	1.95
Distributions	Accumulating
Valor no.	13664403
ISIN	LU0661297050
Bloomberg ticker	PGLIUCP LX
WKN	A1JD5R
Price development	
Price per unit 31/05/2022	CHF 172.68
Price per unit 29/04/2022	CHF 173.94
Change	-0.7%
Investment level	99%
Top 5 holdings	
	in % of NAV
Cellnex	7.11
Vinci	6.85
American Tower	5.46

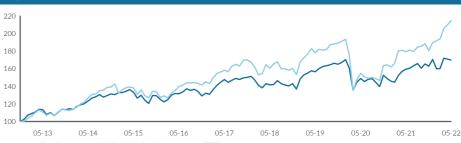
Monthly comment

Global equity markets continued to be weak in May driven largely by macroeconomic factors. While the US jobless claims fell during the month and cargo flows remained healthy, there were two major news that weakened the global economic sentiment. Firstly, the restriction of gas flows from Russia to Germany that drove up energy prices and ban on wheat exports from India that will likely have a similarly escalating impact on food inflation. Then, the US consumer credit rose to a record high level of over USD 50 billion, which also dampened consumer confidence in the economy. On a positive note, China eased some lockdown restrictions which helped its equity markets to pare some losses for the year. In this volatile month for equities, Partners Group Listed Investments SICAV - Listed Infrastructure continued to provide more stability but fell slightly over the month. Energy pipelines remained the best performing sector during the month, helped by the export restrictions by Russia, while transport infrastructure performed weakly. Regionally, Chinese equities were the best performer, while those in Europe and the UK performed poorly. Another factor that affected the Fund's performance was the strengthening of the USD against the EUR by roughly 2% during the month.

On a portfolio level, the US gas pipeline operator Williams Cos was among the best performing companies. The energy sector remained buoyant in May and has been the best performing sector this year. Williams Cos, in particular, delivered a healthy return due to its robust performance in Q1 2022 results as well as a slight upgrade to its 2022 guidance. Free cash flow is also expected to be positive this year, despite the uptick in growth capex.

In contrast, the North American railroad equities such as Union Pacific and CSX contributed negatively to the Fund's performance. Both the US-based railroad operators were weak during May, although performing in line with other freight transport infrastructure stocks. However, railroads have generally been considered more economically resilient due to their strong competitive advantage compared to trucks. While railroads suffered less until the end of April, the sector shed some value during May as investors recycled into other transport infrastructure, including logistics. While not immune to cycles, we continue to think that railroads will retain their strong pricing power relative to other forms of freight transport





⁻ Fund - S&P Global Infrastructure (TR)

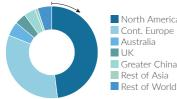
Performance in %	1 month %		YTD %	1 year %	3 years %	5 y	/ears %	since inception %	since inception % p. a.
Fund	-0.7		-0.5	6.4	8.4	4 14.9		72.7	5.9
S&P Global Infrastructure (TR)	2.4		13.4 19.9		20.7		35.8	117.8	8.5
Performance in %	2013	2014	2015	2016	2017	2018	2019	2020	2021
Fund	11.7	13.9	-4.1	5.5	14.5	-9.5	22.1	-11.1	14.6
S&P Global Infrastructure (TR)	14.6	18.2	-16.2	32.9	19.8	-7.6	19.1	-10.8	15.3
Volatility in % (annualized)		1	1 year		years		5 years		since inception
Fund			10.8	17.3		14.3			12.6
S&P Global Infrastructure (TR)			12.2		21.9		17.9		16.3

Fund allocation

American Water Works

Total

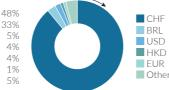
Crown Castle International

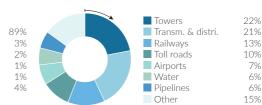


North America Cont. Europe Australia Greater China Rest of Asia

4.68

4 54 28.64





Note: This share class is approved for distribution in Belgium, Ireland, Switzerland, Austria, Denmark, Finland, France, Germany, Liechtenstein, Luxembourg, Netherlands, Norway, Singapore, Spain, Sweden, United Kingdom. In all other countries, the Fund may not be publicly distribute



Monthly report as of 31 May 2022

Definitions

This monthly report is produced based on information available on the last working day of the month.

Infrastructure	The term 'infrastructure' comprises all durable capital goods which ensure the proper development of an economy. They comprise transportation infrastructure assets such as roads, airports, railways, harbours, tunnels and bridges. However, they also include assets of the communication infrastructure, such as TV and radio transmission systems, antennas and transmission towers for mobile phones, satellite systems and cable networks. Infrastructure also refers to utility assets in the fields of energy and water, such as energy facilities for power generation and distribution, of gas and oil exploration and distribution, as well as other water supply and distribution facilities, including desalination plants and sewage treatment facilities. Finally, infrastructure also includes the provision of services in the fields of education and health, as well as public sector building facilities (social infrastructure).
Listed infrastructure	A 'listed infrastructure' company is listed on a stock exchange and its purpose is investing in infrastructure assets.
Total return	Total return is calculated according the standard BVI-method of the Bundesverband Investment and Asset Management.

Contact details

Asset manager: Partners Group AG Zugerstrasse 57 6341 Baar-Zug Switzerland

T +41 (0)41 784 60 00 www.pgliquids.com Investor relations:

Partners Group AG Fabian Berchtold Zugerstrasse 57 6341 Baar-Zug / Schweiz

T +41 (0)41 784 62 97 listedinvestments@partnersgroup.com

This is an advertising document. The state of the origin of the fund is Luxembourg. In Switzerland, the representative is ACOLIN Fund Services AG, Leutschenbachstrasse 50, CH-8050 Zurich, whilst the paying agent is Credit Suisse (Switzerland) Ltd., Paradeplatz 8, CH-8001 Zurich. The full offering documentation including, the prospectus or offering memorandum, the key investor information document (KID) or the key information document (KID), the fund rules, as well as the annual and bi-annual reports ("Full offering documentation"), as the case may be, obtained free of charge from https://www.credit-suisse.com/microsites/multiconcept/en.html or from the representative in Switzerland. KIID/KID is available in English, Prospectus is available in English. A summary of investor rights for investing in Luxembourg can be obtained via www.cssf.lu/en/ consumer/, local laws relating to investor rights may apply.

The alternative investment fund manager or the management company, as applicable, may decide to terminate local arrangements for the marketing of the shares/units of a fund, including terminating registrations or notifications with the local supervisory authority. Past performance is no indication of current or future performance. The performance data do not take account of the commissions and costs incurred on the issue and redemption of units. If the currency of a financial product and/or its costs is different from your reference currency, the return and cost may increase or decrease as a result of currency fluctuations.

Partners Group Listed Investments SICAV, 5, rue Jean Monnet, 2180 Luxembourg, Grand Duchy of Luxembourg, R.C.S. Luxembourg B 143187

This document is not intended to be an investment advertisement or sales instrument; it constitutes neither an offer nor an attempt to solicit offers for the product described herein. The sole basis for the purchase of shares are the sales documents (the current sales prospectus incl. articles of association and the annual- and semi-annual reports). This report was prepared using financial information contained in the company's books and records as of the reporting date. This information is believed to be accurate but has not been audited by any third party. This report describes past performance, which may not be indicative of future results. The performance shown does not take account of any commissions and costs charged when subscribing to and redeeming units. The company does not accept any liability for actions taken on the basis of the information provided. Please see the current full sales prospectus for information on opportunities and risks.

