Partners Group Listed Investments SICAV - Multi Asset Income EUR (P - Dist.)

Monthly report as of 31 May 2021

Fund objectives

Partners Group Listed Investments SICAV – Multi Asset Income is an open-end investment fund incorporated in Luxembourg. The Fund's objective is to invest in infrastructure, real estate and private debt companies with an attractive, sustainable dividend yield and inflation-linked cash-flows. The focus is on securities which offer an above-average dividend yield as well as long-term capital growth. Partners Group has been a signatory since 2008 of the United Nations Principles for Responsible Investment and the Fund follows an SRI approach, evaluating each investment opportunity in terms of environmental, social and governance standards.

Fund facts	
Inception date	05/12/2013
Asset manager	Partners Group AG
Fund domicile	Luxembourg
Fund currency	EUR
Share class currency	EUR
Minimum initial investment amount	None
Close of financial year	31 December
Total net assets	EUR 18.1m
Management fee in % p.a.	1.95
Distributions	Distributing

Last distribution	10/03/2021
Distribution value	EUR 2.52
Valor no.	21652224
ISIN	LU0941494444
Bloomberg ticker	PGLPDEU LX
MAN	A 1\A/OLE

Price development	
Price per unit 31/05/2021	EUR 89.39
Price per unit 30/04/2021	EUR 89.29
Change (total return)	0.1%
Current portfolio dividend yield	4.1%
Investment level	93%

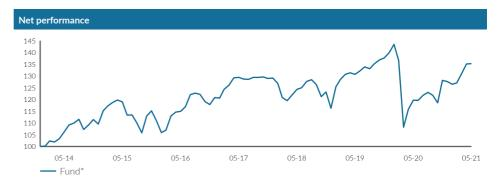
Top 5 holdings	
	in % of NAV
Vonovia	5.29
Algonquin Power & Utilities	4.01
Prologis	3.96
Solar Capital	3.73
National Grid	3.67
Total	20.66

Monthly comment

In May, the Partners Group Listed Investments SICAV - Multi Asset Income recorded a slightly positive performance. While the global equity market had a turbulent month in the first half due to comments from some Fed officials about potential adjustments on the pandemic-driven monetary policy, MSCI World ended the month with largely flat performance thanks to the recovery in the second half of the month. Against this backdrop, the Fund's performance was primarily supported by Infrastructure, but also helped by gains from Private Equity and Real Estate to a smaller degree.

The best performing company this month was the US gas pipeline operator Williams. The company published strong Q1 earnings, showing an 8% increase in EBITDA, mainly driven by the impact of USD 77m gain from a spike in gas price due to the storm in Texas. Moreover, management has lifted its 2021 guidance and remained positive on its business heading into 2H21 on the back of favourable gas and natural gas liquids prices. Vonovia, on the contrary, contributed negatively to this months' performance. The German real estate company's share price fell upon the news that Vonovia is in advanced talks for a potential EUR 18bn or 53 euros per share takeover of rival Deutsche Wohnen. Vonovia previously attempted to acquire Deutsche Wohnen twice in 2016 and

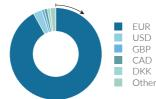
share price fell upon the news that Vonovia is in advanced talks for a potential EUR 18bn or 53 euros per share takeover of rival Deutsche Wohnen. Vonovia previously attempted to acquire Deutsche Wohnen twice in 2016 and 2020. The weak share performance was triggered by equity issuance to finance the acquisition as well as concerns that the potential merger would further expose Vonovia to affordable housing as well as the Berlin housing market. Finally, the US asset managers continued to gain in May thanks to strong earnings reported across late April and early May on the back of strong realizations, fund-raising activities, as well as largely unaffected deployments in the first quarter of the year. For example, Blackstone and Apollo Global Management increased their management fee incomes by around +24% and +21% respectively.

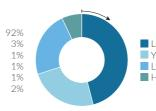


Performance in %	1 month %	YTD %	1 year %	3 years %	5 years %	since inception %	since inception % p. a.
Fund*	0.1	6.0	13.0	8.8	17.7	34.6	4.0
Volatility in % (annualized)		1 year		3 years	5 ує	ars	since inception
Fund* *Total return		9.8		15.8	1	3.0	12.0

Fund allocation









46%

24%

Note: This share class is approved for distribution in Ireland. Switzerland, Austria, Finland, Germany, Liechtenstein, Luxembourg, Spain, United Kingdom. In all other countries, the Fund may not be publicly distributed.

Partners Group Listed Investments SICAV - Multi Asset Income EUR (P - Dist.)

Monthly report as of 31 May 2021

Definitions

This monthly report is produced based on information available on the last working day of the month.

Listed real estateA 'listed real estate' company is listed on a stock exchange and its purpose is investing in real estate assets.

Listed infrastructure A 'listed infrastructure' company is listed on a stock exchange and its purpose is investing in infrastructure assets.

Access to 'yielding private equity' is either provided through investments in companies that are listed on a regulated US market and provide debt to small- and mid-cap companies or through investments in listed private equity companies that

provide an above-average dividend yield.

Dividend yield The dividend yield of the portfolio is a ratio that shows the dividends of the underlying companies relative to their share

prices.

Total return Total return is calculated according the standard BVI-method of the Bundesverband Investment and Asset Management.

Contact details

Yielding private equity

Asset manager: Partners Group AG Zugerstrasse 57 6341 Baar-Zug Switzerland

T +41 (0)41 784 60 00 www.pgliquids.com

Investor relations:

Partners Group AG Fabian Berchtold Zugerstrasse 57 6341 Baar-Zug / Schweiz

T +41 (0)41 784 62 97 listedinvestments@partnersgroup.com

This is an advertising document. The state of the origin of the fund is Luxembourg. In Switzerland, the representative is ACOLIN Fund Services AG, Leutschenbachstrasse 50, CH-8050 Zurich, whilst the paying agent is Credit Suisse (Switzerland) Ltd., Paradeplatz 8, CH-8001 Zurich. The prospectus, the key information documents or the key investor information documents, the articles of association as well as the annual and semi-annual reports may be obtained free of charge from the representative. Past performance is no indication of current or future performance. The performance data do not take account of the commissions and costs incurred on the issue and redemption of units.

Partners Group Listed Investments SICAV, 5, rue Jean Monnet, 2180 Luxembourg, Grand Duchy of Luxembourg, R.C.S. Luxembourg B 143187

This document is not intended to be an investment advertisement or sales instrument; it constitutes neither an offer nor an attempt to solicit offers for the product described herein. The sole basis for the purchase of shares are the sales documents (the current sales prospectus incl. articles of association and the annual- and semi-annual reports). This report was prepared using financial information contained in the company's books and records as of the reporting date. This information is believed to be accurate but has not been audited by any third party. This report describes past performance, which may not be indicative of future results. The performance shown does not take account of any commissions and costs charged when subscribing to and redeeming units. The company does not accept any liability for actions taken on the basis of the information provided. Please see the current full sales prospectus for information on opportunities and risks.

