# Partners Group Listed Investments SICAV - Multi Asset Income EUR (P - Dist.)

# Monthly report as of 30 November 2022

Partners Group Listed Investments SICAV – Multi Asset Income is an open-end investment fund incorporated in Luxembourg. The Fund's objective is to invest in infrastructure, real estate and private debt companies with an attractive, sustainable dividend yield and inflation-linked cash-flows. The focus is on securities which offer an above-average dividend yield as well as long-term capital growth. Partners Group has been a signatory since 2008 of the United Nations Principles for Responsible Investment and the Fund follows an SRI approach, evaluating each investment opportunity in terms of environmental, social and governance standards

### Monthly comment

Global equity markets had a positive performance in November, with major market drivers continuing to be US inflation data and interest rate expectations, as well as the ongoing Covid restrictions in China. Comments from the Fed Chair at the end of the month pointed to a slower pace of rate increases as of December. In this market environment, the Partners Group Listed Investments SICAV - Multi Asset Income Fund also recorded a value increase. Private equity companies were the best performers among the three asset classes, partially thanks to the strong Q3 22 earnings across healthy performance of portfolio companies and strong investment activities.

On a portfolio level, the best performing company during the month was the US asset manager Apollo Global Management. The company reported solid results for the third quarter. Fee related earnings, which includes management fees and performance fees, increased 14% compared to a year ago. The company's fee-generating assets under management grew to USD 394 billion with robust capital deployments of USD 37 billion in the third quarter and USD 175 billion in the last 12 months. The company raised USD 34 billion in Q3, bringing the total to USD 124 billion over the last twelve months.

In contrast, Algonquin Power Utilities Corp, the Canadian renewable energy and regulated utility conglomerate, reported an earnings miss along with a guidance reduction cascaded into a series of negative narratives in November. The misses in Earnings per share and EBITDA, stemmed largely from the renewable segment with electricity production below long-term average. The company pulled its long-term growth targets, posing uncertainty until the next investor day update in early 2023.

Finally, Equinix, the US data center operator, was among the best performers in November. The company reported solid figures for Q3 22. The quarterly revenues increased by 10%, representing the company's 79th consecutive quarter of revenue growth. Furthermore, EBITDA increased by 11% compared to the same quarter last year, as operating costs were lower than planned. Despite inflationary pressures, Equinix has not seen a slow-down in demand for its interconnection driven data centers and remains confident in its ability to pass-through higher power costs to its customers. Due to these positive developments, the management has raised the outlook for the full year 2022

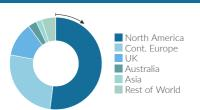
#### **Fund facts** 05/12/2013 Inception date Asset manager Partners Group AG Luxembourg Fund domicile Fund currency FUR FUR Share class currency Minimum initial investment amount None Close of financial year 31 December FUR 16.0m Total net assets Management fee in % p.a. 1 95 Distributions Distributing Last distribution 26/09/2022 Distribution value EUR 2.62 Valor no 21652224 ISIN LU0941494444 Bloomberg ticker PGLPDEU LX WKN A1W0LF Price development Price per unit 30/11/2022 EUR 72.75 Price per unit 31/10/2022 EUR 70.24 Change (total return) 3.6% Current portfolio dividend yield 5.1% Investment level 97% Top 5 holdings in % of NAV 4 94 Vonovia 4.14 Oaktree Speciality Lending 3 9 5 Equinix Golub Capital LLC 3.93 Algonquin Power & Utilities 3.75

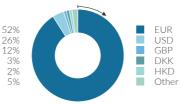
Net performance					
220				. ~	
200				/	
180			~/		V\/
160			$\sim$		•
140	~~~	~//	_	<b>/~~</b>	١,
120		V	~~		
100		•			
80					
11-14 11-15 11-16 11-17 —— Fund* —— MSCI World (NR) (Hedged into	11-18	11-19	11-20	11-21	11-22

Performance in %	1 month %	YTD %		1 year %	3 years %	5 years %	since inception %	since inception % p. a.
Fund*	3.6	-17.7		-15.6	-12.0	-6.1	20.4	2.1
MSCI World (NR) (Hedged into EUR)	5.4	-13.4		-10.0	21.9	36.1	96.5	7.8
Performance in %	2014	2015	2016	2017	2018	2019	2020	2021
Fund*	9.5	1.3	8.9	6.9	-9.9	20.3	-8.8	15.3
MSCI World (NR) (Hedged into EUR)	11.1	0.9	7.4	16.8	-9.9	26.0	10.2	23.3
Volatility in % (annualized)		1 year		3 ye	ars	5 years		since inception
Fund*		15.5		1	7.8	14.4	ŀ	12.3
MSCI World (NR)		20.1		2	1.2	17.9	)	15.1

Fund	al	locati	_
runu	aı	iocati	UI

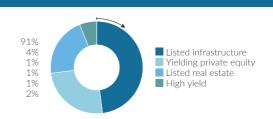
Total





(Hedged into EUR)
\*Total return

20.71



Note: This share class is approved for distribution in Ireland, Switzerland, Austria, Finland, Germany, Liechtenstein, Luxembourg, Spain, United Kingdom. In all other countries, the Fund may not be publicly distributed.

## Partners Group Listed Investments SICAV - Multi Asset Income EUR (P - Dist.)

Monthly report as of 30 November 2022

### **Definitions**

This monthly report is produced based on information available on the last working day of the month.

Listed real estate A 'listed real estate' company is listed on a stock exchange and its purpose is investing in real estate assets.

Listed infrastructure A 'listed infrastructure' company is listed on a stock exchange and its purpose is investing in infrastructure assets.

Access to 'yielding private equity' is either provided through investments in companies that are listed on a regulated US market and provide debt to small- and mid-cap companies or through investments in listed private equity companies that Yielding private equity

provide an above-average dividend vield.

Dividend yield The dividend yield of the portfolio is a ratio that shows the dividends of the underlying companies relative to their share

Total return Total return is calculated according the standard BVI-method of the Bundesverband Investment and Asset Management.

### **Contact details**

**Asset manager:**Partners Group AG
Zugerstrasse 57 6341 Baar-Zug Switzerland

T+41 (0)41 784 60 00 www.pgliquids.com

#### Investor relations:

Partners Group AG Andreea Mateescu Zugerstrasse 57 6341 Baar-Zug / Schweiz

T +41 (0)41 784 66 73 listedinvestments@partnersgroup.com

This is an advertising document. The state of the origin of the fund is Luxembourg. In Switzerland, the representative is ACOLIN Fund Services AG, Leutschenbachstrasse 50, CH-8050 Zurich, whilst the paying agent is Credit Suisse (Switzerland) Ltd., Paradeplatz 8, CH-8001 Zurich. The full offering documentation including, the prospectus or offering memorandum, the key investor information document (KIID) or the key information document (KID), the fund rules, as well as the annual and bi-annual reports ("Full offering documentation"), as the case may be, may be obtained free of charge from https://www.credit-suisse.com/microsites/multiconcept/en.html or from the representative in Switzerland. KIID/KID is available in English, Prospectus is available in English. A summary of investor rights for investing in Luxembourg can be obtained via www.cssf.lu/en/ consumer/, local laws relating to investor rights may apply.

The alternative investment fund manager or the management company, as applicable, may decide to terminate local arrangements for the marketing of the shares/units of a fund, including terminating registrations or notifications with the local supervisory authority. Past performance is no indication of current or future performance. The performance data do not take account of the commissions and costs incurred on the issue and redemption of units. If the currency of a financial product and/or its costs is different from your reference currency, the return and cost may increase or decrease as a result of currency fluctuations.

Partners Group Listed Investments SICAV, 5, rue Jean Monnet, 2180 Luxembourg, Grand Duchy of Luxembourg, R.C.S. Luxembourg B 143187

This document is not intended to be an investment advertisement or sales instrument; it constitutes neither an offer nor an attempt to solicit offers for the product described herein. The sole basis for the purchase of shares are the sales documents (the current sales prospectus incl. articles of association and the annual and semi-annual reports). This report was prepared using financial information contained in the company's books and records as of the reporting date. This information is believed to be accurate but has not been audited by any third party. This report describes past performance, which may not be indicative of future results. The performance shown does not take account of any commissions and costs charged when subscribing to and redeeming units. The company does not accept any liability for actions taken on the basis of the information provided. Please see the current full sales prospectus for information on opportunities and risks.

